

UI CLAIMANT PROFILE

	, ponefits
	avment Bello
Unempl	oyment Benefits Claim Form Signal Annual Personal Information Other Names
ly giving a	s many details as possible
omplete this account	10.
I. Fore	name
me .	Ziv
	Mobile Telephone
:	

Reported By Alex Corn

Regional Workforce Analyst

Email Alex

DCorn@dwd.in.gov

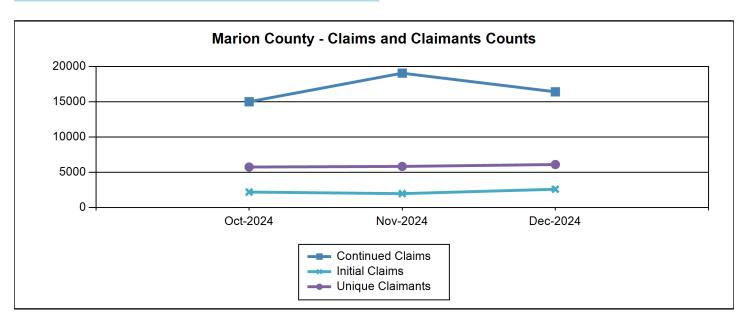
Tel: 260-255-5098



This report is a profile of UI Claimants receiving benefits for Unemployment Insurance. The numbers presented in this profile do not represent the total unemployed population.

Claimants by Month - All NAICS Combined Marion County 2024Q4

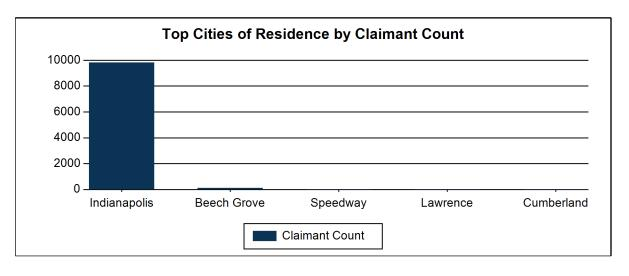
Month	Continued Claims	Initial Claims	Unique Claimants
Oct-2024	15,018	2,210	5,759
Nov-2024	19,069	1,987	5,849
Dec-2024	16,425	2,610	6,115



Note that continued claims counts may include multiple claims for the same individual.

Claimants by Indiana City of Residence - All NAICS Combined Marion County 2024Q4

City Name	Claimants	% of Total
Indianapolis	9,830	97.63%
Beech Grove	113	1.12%
Speedway	25	0.25%
Lawrence	18	0.18%
Cumberland	12	0.12%
Southport	*	*
Greenwood	*	*
Oaklandon	*	*
Anderson	*	*
Clermont	*	*
Gary	*	*
Noblesville	*	*
Mooresville	*	*
Carmel	*	*
Bloomington	*	*
Brownsburg	*	*
Eagle Creek	*	*
Angola	*	*
Wanamaker	*	*
South Bend	*	*
Middletown	*	*
New Augusta	*	*
Wynnedale	*	*
Mccordsville	*	*
Whiteland	*	*
Other	20	0.20%
Total	10,069	

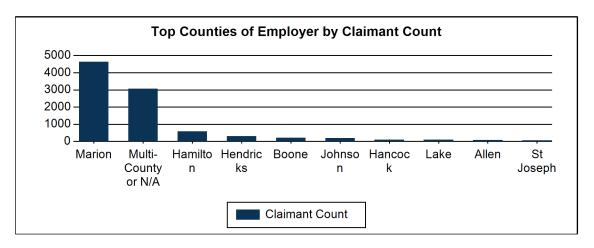


Claimants by Indiana County of Residence - All NAICS Combined Marion County 2024Q4

County Name	Claimants	% of Total
Marion	10,069	100.00%
Total	10,069	

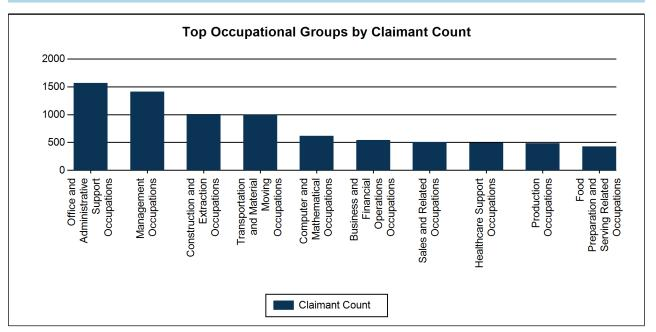
Claimants by Indiana County of Employer - All NAICS Combined Marion County 2024Q4

County Name	County Fips	Claimants
Marion	097	4,628
Multi-County or N/A		3,059
Hamilton	057	581
Hendricks	063	302
Boone	011	204
Johnson	081	195
Hancock	059	94
Lake	089	89
Allen	003	78
Clark	019	67
St Joseph	141	67
Tippecanoe	157	61
Howard	067	57
Monroe	105	54
Bartholomew	005	48
Delaware	035	41
Madison	095	39
Vanderburgh	163	39
Shelby	145	36
Porter	127	29
Morgan	109	28
La Porte	091	19
Elkhart	039	18
Grant	053	18
Henry	065	14
Other		204
Total		10,069



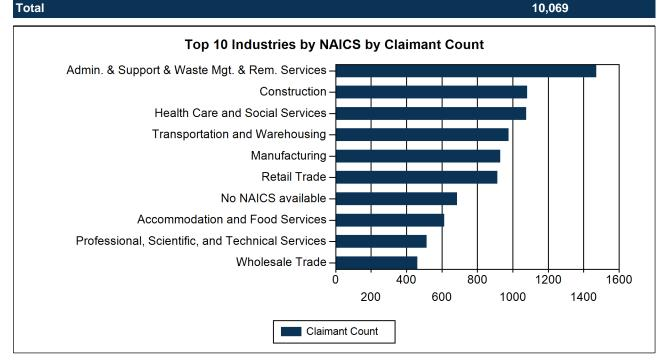
Occupational Group Based on Self-Reported SOC Code - All NAICS Combined Marion County 2024Q4

Occupational Group Description	SOC Code	Claimants	% of Total
Office and Administrative Support Occupations	430	1,565	15.54%
Management Occupations	110	1,414	14.04%
Construction and Extraction Occupations	470	1,010	10.03%
Transportation and Material Moving Occupations	530	995	9.88%
Computer and Mathematical Occupations	150	619	6.15%
Business and Financial Operations Occupations	130	545	5.41%
Sales and Related Occupations	410	509	5.06%
Healthcare Support Occupations	310	490	4.87%
Production Occupations	510	488	4.85%
Food Preparation and Serving Related Occupations	350	426	4.23%
Building and Grounds Cleaning and Maintenance Occ	370	339	3.37%
Installation, Maintenance, and Repair Occs	490	309	3.07%
Healthcare Practitioners and Technical Occupations	290	305	3.03%
Architecture and Engineering Occupations	170	193	1.92%
Community and Social Services Occupations	210	162	1.61%
Arts, Design, Entertainment, Sports, and Media Occ	270	161	1.60%
Education, Training, and Library Occupations	250	127	1.26%
Protective Service Occupations	330	122	1.21%
Personal Care and Service Occupations	390	105	1.04%
Life, Physical, and Social Science Occupations	190	104	1.03%
Legal Occupations	230	51	0.51%
Farming, Fishing, and Forestry Occupations	450	14	0.14%
N/A	N/A	*	*
Military Specific Occupations	550	*	*
Total		10,069	



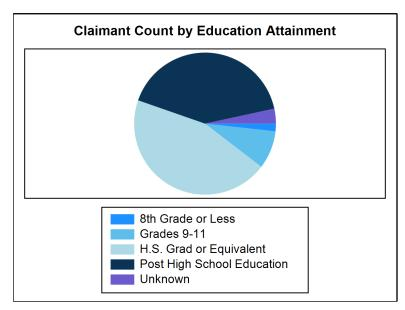
Claimants by NAICS of Separating Employer Marion County 2024Q4

56	Admin. & Support & Waste Mgt. & Rem. Services		
	3	1,471	14.61%
23	Construction	1,082	10.75%
62	Health Care and Social Services	1,075	10.68%
48-49	Transportation and Warehousing	976	9.69%
31-33	Manufacturing	929	9.23%
44-45	Retail Trade	913	9.07%
N/A	No NAICS available	686	6.81%
72	Accommodation and Food Services	614	6.10%
54	Professional, Scientific, and Technical Services	514	5.10%
42	Wholesale Trade	462	4.59%
52	Finance and Insurance	363	3.61%
81	Other Services(Except Public Administration)	217	2.16%
61	Educational Services	199	1.98%
53	Real Estate and Rental and Leasing	193	1.92%
51	Information	101	1.00%
92	Public Administration	90	0.89%
71	Arts, Entertainment, and Recreation	87	0.86%
55	Management of Companies and Enterprises	66	0.66%
11	Agriculture, Forestry, Fishing and Hunting	15	0.15%
22	Utilities	*	*
21	Mining	*	*
99	Unallocated	*	*



Claimants by Educational Attainment/Highest Grade Completed - All NAICS Combined Marion County 2024Q4

Category	Claimants	% of Total
8th Grade or Less	175	1.74%
Grades 9-11	872	8.66%
H.S. Grad or Equivalent	4,524	44.93%
Post High School Education	4,157	41.29%
Unknown	341	3.39%
Total	10,069	



Claimants by Age Group - All NAICS Combined Marion County 2024Q4

Age Group	Claimants	% of Total
16-19	114	1.13%
20-24	880	8.74%
25-29	1,320	13.11%
30-34	1,522	15.12%
35-39	1,431	14.21%
40-44	1,188	11.80%
45-49	1,046	10.39%
50-54	904	8.98%
55-59	763	7.58%
60-64	588	5.84%
65+up	313	3.11%
Total	10,069	

Age calculated by Claims File Date - Birthdate

